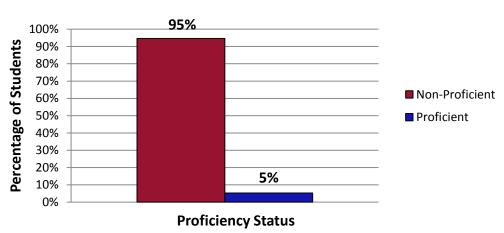
U.S. Bureau of Indian Education Annual School Report Card: Crow Creek Reservation High School School Year 2015-2016

I. Enrollment:

	All Students	Students with Disabilities	English Learners	
Female	62	**	**	
Male	70	11	**	
Total	132	14	**	

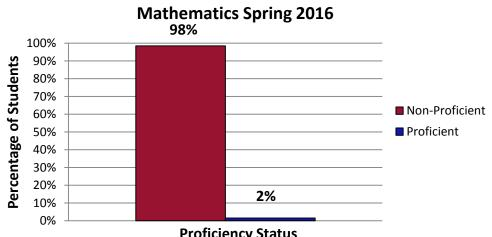
II. Achievement Data:

	English /Language Arts Academic Performance							
	Number of							
	Students	Participation	Has Not Met	Nearly Met	Meets			
	Tested	Rate	Standard	Standard	Standard	Exceeds		
All Students	132	100%	79%	16%	5%	1%		
Female	62	100%	71%	21%	6%	2%		
Male	70	100%	86%	11%	3%	0%		
American Indian	132	100%	79%	16%	5%	0%		
Students with Disabilities	14	100%	86%	7%	7%	0%		
English Learners	**	**	**	**	**	**		
Economic Disadvantaged	132	100%	79%	16%	5%	0%		

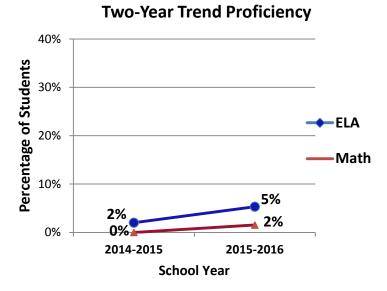


English/Language Arts Spring 2016

	Mathematics Academic Performance							
	Number of							
	Students	Participation	Has Not Met	Nearly Met	Meets			
	Tested	Rate	Standard	Standard	Standard	Exceeds		
All Students	131	99%	88%	11%	2%	0%		
Female	61	98%	89%	8%	3%	0%		
Male	70	100%	87%	13%	0%	0%		
American Indian	131	99%	88%	11%	2%	0%		
Students with Disabilities	14	100%	86%	14%	0%	0%		
English Learners	**	**	**	**	**	**		
Economic Disadvantaged	131	99%	88%	11%	2%	0%		



Proficiency Status



** ≤ 10 students

Achievement profile represents grades: 6-8,11

South Dakota State Assessment: Smarter Balance Assessment Consortium (SBAC-OP-Combined).

Tribally Controlled School $oldsymbol{eta}$