U.S. Bureau of Indian Education Annual School Report Card: Hopi Day School School Year 2015-2016

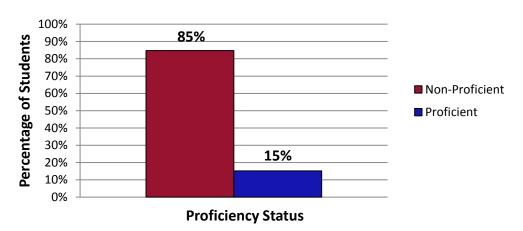
I. Enrollment:

| | All Students | Students with Disabilities | English Learners |
|--------|--------------|----------------------------------|---------------------|
| Female | 49 | ** | ** |
| Male | 43 | 11 | ** |
| Total | 92 | 18 | ** |

II. Achievement Data:

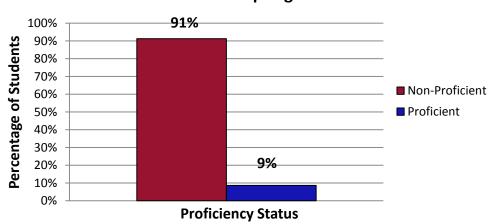
| | English /Language Arts Academic Performance | | | | | | | |
|----------------------------|---|---------------|------------|-------------|------------|------------|--|--|
| | Number of | | | | | | | |
| | Students | Participation | Minimally | Particially | | Highly | | |
| | Tested | Rate | Proficient | Proficient | Proficient | Proficient | | |
| All Students | 92 | 100% | 64% | 21% | 15% | 0% | | |
| Female | 49 | 100% | 65% | 16% | 18% | 0% | | |
| Male | 43 | 100% | 63% | 26% | 12% | 0% | | |
| American Indian | 92 | 100% | 64% | 21% | 15% | 0% | | |
| Students with Disabilities | 18 | 100% | 100% | 0% | 0% | 0% | | |
| English Learners | ** | ** | ** | ** | ** | ** | | |
| Economic Disadvantaged | 92 | 100% | 64% | 21% | 15% | 0% | | |

English/Language Arts Spring 2016

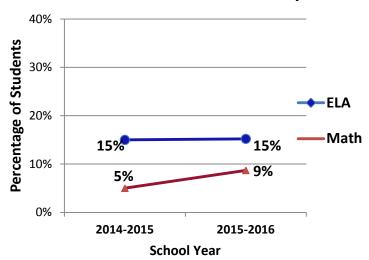


| | Mathematics Academic Performance | | | | | | |
|----------------------------|----------------------------------|---------------|------------|-------------|------------|------------|--|
| | Number of | | | | | | |
| | Students | Participation | Minimally | Particially | | Highly | |
| | Tested | Rate | Proficient | Proficient | Proficient | Proficient | |
| All Students | 92 | 100% | 67% | 24% | 8% | 1% | |
| Female | 49 | 100% | 76% | 18% | 6% | 0% | |
| Male | 43 | 100% | 58% | 30% | 9% | 2% | |
| American Indian | 92 | 100% | 67% | 24% | 8% | 1% | |
| Students with Disabilities | 18 | 100% | 94% | 6% | 0% | 0% | |
| English Learners | ** | ** | ** | ** | ** | ** | |
| Economic Disadvantaged | 92 | 100% | 67% | 24% | 8% | 1% | |

Mathematics Spring 2016



Two-Year Trend Proficiency



** ≤ 10 students

Achievement profile represents grades: 3-6

Arizona State Assessment: Arizona's Measurement of Educational Readiness to Inform Teaching (AZMERIT).

Tribally Controlled School