U.S. Bureau of Indian Education Annual School Report Card: Kha'p'o Community School School Year 2015-2016

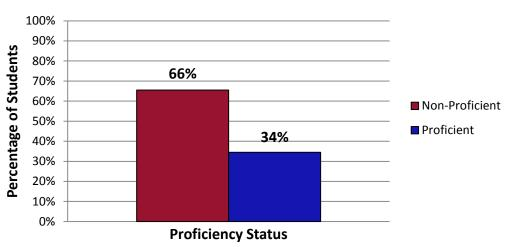
I. Enrollment:

	All Students	Students with Disabilities	English Learners	
Female	30	**	**	
Male	28	11	**	
Total	58	16	**	

II. Achievement Data:

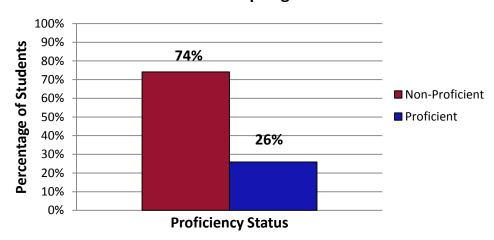
	English /Language Arts Academic Performance							
	Number of					Met +		
	Students	Participation	Did Not	Partially Met		Exceeded		
	Tested	Rate	Yet Met	Expectations	Approaches	Expectations		
All Students	58	100%	12%	19%	34%	34%		
Female	30	100%	10%	17%	23%	50%		
Male	28	100%	14%	21%	46%	18%		
American Indian	58	100%	12%	19%	34%	34%		
Students with Disabilities	16	100%	31%	13%	44%	13%		
English Learners	**	**	**	**	**	**		
Economic Disadvantaged	58	100%	12%	19%	34%	34%		

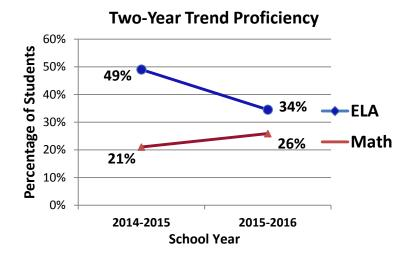
English/Language Arts Spring 2016



	Mathematics Academic Performance							
	Number of					Met +		
	Students	Participation	Did Not	Partially Met		Exceeded		
	Tested	Rate	Yet Met	Expectations	Approaches	Expectations		
All Students	58	100%	17%	38%	19%	26%		
Female	30	100%	13%	33%	23%	30%		
Male	28	100%	21%	43%	14%	21%		
American Indian	58	100%	17%	38%	19%	26%		
Students with Disabilities	16	100%	31%	44%	13%	13%		
English Learners	**	**	**	**	**	**		
Economic Disadvantaged	58	100%	17%	38%	19%	26%		

Mathematics Spring 2016





** ≤ 10 students

Achievement profile represents grades: 3-6

New Mexico State Assessment = Partnership for Assessment of Readiness for College and Careers (PARCC).

Tribally Controlled School