U.S. Bureau of Indian Education Annual School Report Card: Laguna Middle School School Year 2015-2016

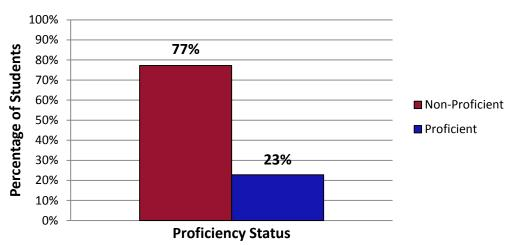
I. Enrollment:

	All Students	Students with Disabilities	English Learners
Female	41	**	12
Male	38	**	18
Total	79	**	30

II. Achievement Data:

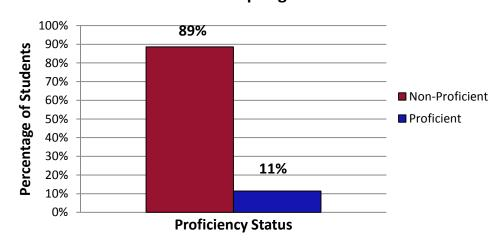
	English /Language Arts Academic Performance						
	Number of					Met +	
	Students	Participation	Did Not	Partially Met		Exceeded	
	Tested	Rate	Yet Met	Expectations	Approaches	Expectations	
All Students	79	100%	10%	27%	41%	23%	
Female	41	100%	10%	17%	44%	29%	
Male	38	100%	11%	37%	37%	16%	
American Indian	79	100%	10%	27%	41%	23%	
Students with Disabilities	**	**	**	**	**	**	
English Learners	30	100%	27%	40%	30%	3%	
Economic Disadvantaged	79	100%	10%	27%	41%	23%	

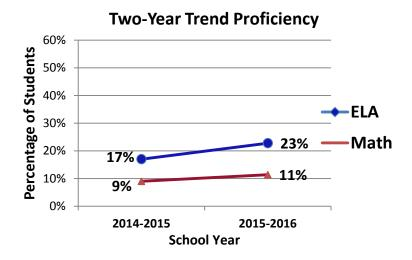
English/Language Arts Spring 2016



	Mathematics Academic Performance							
	Number of					Met +		
	Students	Participation	Did Not	Partially Met		Exceeded		
	Tested	Rate	Yet Met	Expectations	Approaches	Expectations		
All Students	79	100%	11%	37%	41%	11%		
Female	41	100%	12%	29%	46%	12%		
Male	38	100%	11%	45%	34%	11%		
American Indian	79	100%	11%	37%	41%	11%		
Students with Disabilities	**	**	**	**	**	**		
English Learners	30	100%	23%	50%	27%	0%		
Economic Disadvantaged	79	100%	11%	37%	41%	11%		

Mathematics Spring 2016





** ≤ 10 students

Achievement profile represents grades: 6-8

New Mexico State Assessment = Partnership for Assessment of Readiness for College and Careers (PARCC).

Tribally Controlled School