# U.S. Bureau of Indian Education Annual School Report Card: Rock Point Community School School Year 2015-2016

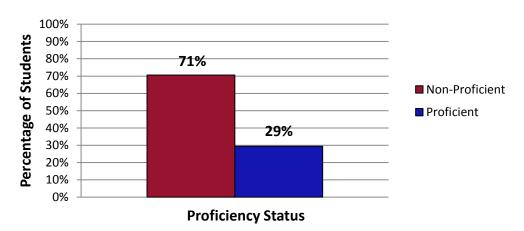
## . Enrollment:

	All Students	Students with Disabilities	English Learners
Female	124	12	20
Male	124	26	37
Total	248	38	57

### II. Achievement Data:

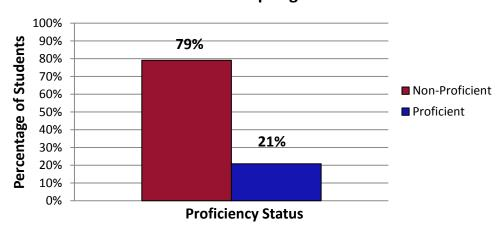
	English /Language Arts Academic Performance							
	Number of							
	Students	Participation	Minimally	Particially		Highly		
	Tested	Rate	Proficient	Proficient	Proficient	Proficient		
All Students	248	100%	37%	33%	24%	5%		
Female	124	100%	27%	36%	28%	9%		
Male	124	100%	48%	31%	20%	2%		
American Indian	248	100%	37%	33%	24%	5%		
Students with Disabilities	38	100%	63%	29%	8%	0%		
English Learners	57	100%	53%	40%	7%	0%		
Economic Disadvantaged	248	100%	37%	33%	24%	5%		

# **English/Language Arts Spring 2016**

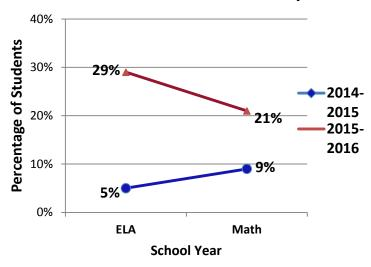


	Mathematics Academic Performance							
	Number of							
	Students	Participation	Minimally	Particially		Highly		
	Tested	Rate	Proficient	Proficient	Proficient	Proficient		
All Students	216	87%	43%	36%	18%	3%		
Female	110	89%	44%	34%	20%	3%		
Male	106	85%	42%	39%	16%	3%		
American Indian	216	87%	43%	36%	18%	3%		
Students with Disabilities	34	89%	65%	26%	9%	0%		
English Learners	51	89%	59%	27%	14%	0%		
Economic Disadvantaged	216	87%	43%	36%	18%	3%		

## **Mathematics Spring 2016**



## **Two-Year Trend Proficiency**



#### \*\* ≤ 10 students

Achievement profile represents grades: 3-11

Arizona State Assessment: Arizona's Measurement of Educational Readiness to Inform Teaching (AZMERIT).

- Bureau Operated School
- Tribally Controlled School